



dine. shop. play.

La Plaza is located in the heart of La Jolla complete with panoramic ocean views, a few blocks from the beach, and close proximity to top tourist destinations and businesses.

You will find a collection of boutique retailers, exceptional dining options and premier personal services within the plaza.

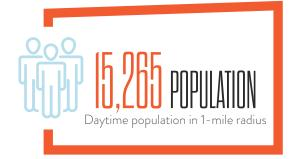
- + ±27,000 SF shopping center
- + Positioned at the prominent corner of Girard Avenue and Wall Street within the reputable shopping and dining collective
- + Recently renovated for a warm and welcoming environment, keeping patrons on site longer!
- + Open air courtyard with plenty of patio space
- + Ocean views making this a landmark building in the Village

Availabilities

SUITE 112	SUITE 114	SUITE 303
±1,140 SF	±1,472 SF	±2,443 SF



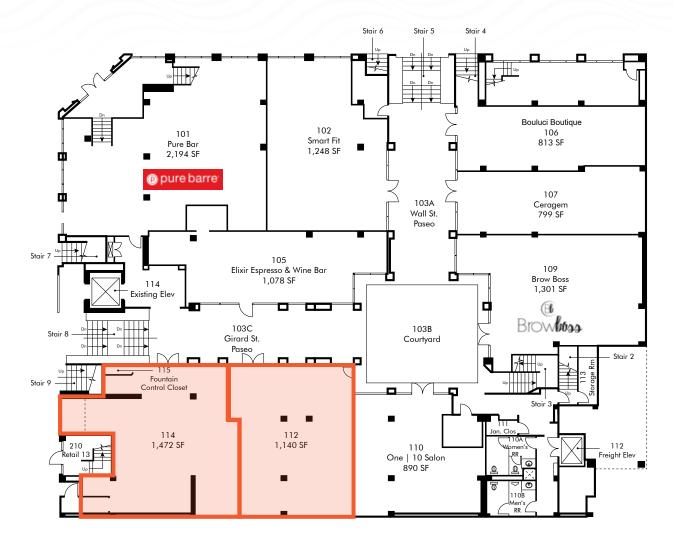








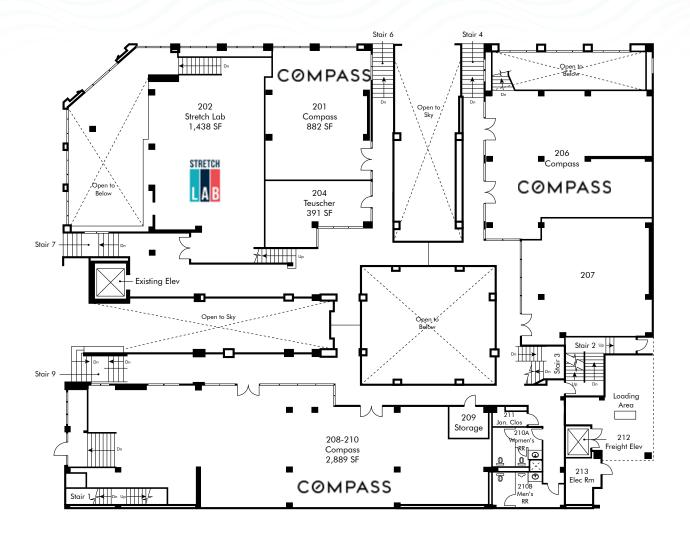
FLOOR PLANS first floor





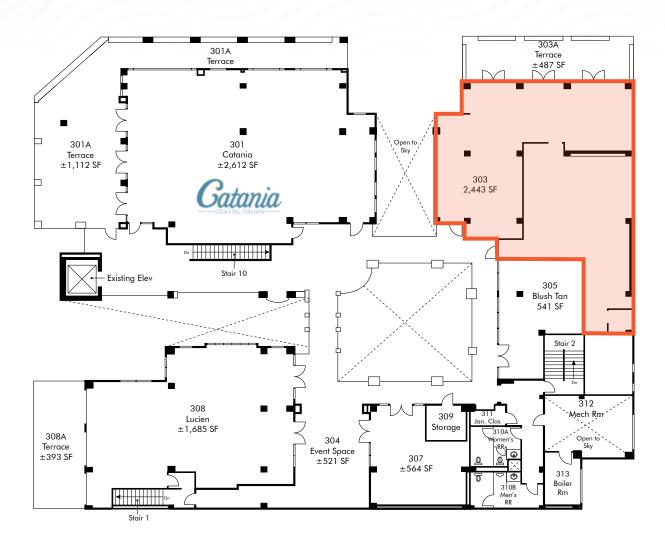
FLOOR PLANS

second floor






FLOOR PLANS third floor















	1	3	5
	MILE	MILES	MILES
2022 Population - Current Year Estimate	7,458	53,262	167,637
2027 Population - Five Year Projection	7,385	52,913	167,497
2020 Population - Census	7,475	53,276	167,077
2010 Population - Census	7,140	50,665	160,246
2020-2022 Annual Population Growth Rate	-0.10%	-0.01%	0.15%
2022-2027 Annual Population Growth Rate	-0.20%	-0.13%	-0.02%
2022 Households - Current Year Estimate	3,503	20,729	69,758
2027 Households - Five Year Projection	3,483	20,556	69,720
2010 Households - Census	3,640	21,226	70,061
2020 Households - Census	3,509	20,804	69,653
2020-2022 Annual Household Growth Rate	-0.08%	-0.16%	0.07%
2022-2027 Annual Household Growth Rate	-0.11%	-0.17%	-0.01%
2022 Average Household Size	1.97	2.23	2.19
2022 Average Household Income	\$208,398	\$196,264	\$149,790
2027 Average Household Income	\$231,943	\$225,837	\$175,389
2022 Median Household Income	\$134,201	\$129,344	\$103,115
2027 Median Household Income	\$153,003	\$153,771	\$118,719
2022 Per Capita Income	\$99,048	\$79,455	\$63,822
2027 Per Capita Income	\$110,522	\$90,858	\$74,472
2022 Daytime Population	15,265	117,379	249,659
Daytime Workers	11,528	89,630	171,647
Daytime Residents	3,737	27,749	78,012
2022 Businesses	2,040	3,909	11,097
2022 Employees	12,685	61,099	194,169







contact us

Michael Peterson

First Vice President +1 858 646 4749 michael.peterson@cbre.com Lic. 01969314

Reg Kobzi

Senior Vice President +1 858 546 4604 reg.kobzi@cbre.com Lic. 00917639

Joel Wilson

First Vice President +1 858 546 4651 joel.wilson@cbre.com Lic. 01237516

©2024CBRE, Inc. All rights reserved. This information has been obtained from sources believed reliable but has not been verified for accuracy or completeness. CBRE, Inc. makes no guarantee, representation or warranty and accepts no responsibility or liability as to the accuracy, completeness, or reliability of the information contained herein. You should conduct a careful, independent investigation of the property and verify all information. Any reliance on this information is solely at your own risk. Photos herein are the property of their respective owners. Use of these images without the express written consent of the owner is prohibited. CBRE and the CBRE logo are service marks of CBRE, Inc. All other marks displayed on this document are the property of their respective owners, and the use of such marks does not imply any affiliation with or endorsement of CBRE.

Lane Robertson

Sales Assistant +1 858 646 4733 lane.robertson@cbre.com Lic. 02206700



